Crocker Park Recreational Trail Master Plan Community Survey #2 Results

Survey was conducted from January 19, 2021 to February 3, 2021. The following results combine the live polling, the online survey and hardcopy surveys and reflect input from 79 participants.







Survey (1/13)

7 4 Responses Received

Do you picture the trail with natural, soft site furnishings or industrial and bold?

A. Natural, Soft

92 %

B. Industrial, Bold







Survey (2/13)

0 7 3 Responses Received

Do you want to see pops of color in the site furnishings or a neutral palette?

A. Neutral Palette

82 %

B. Pops of Color





Survey (3/13)

0 7 4 Responses Received

Which curving seat do you prefer?

1 73 %
2 14 %
3 14 %

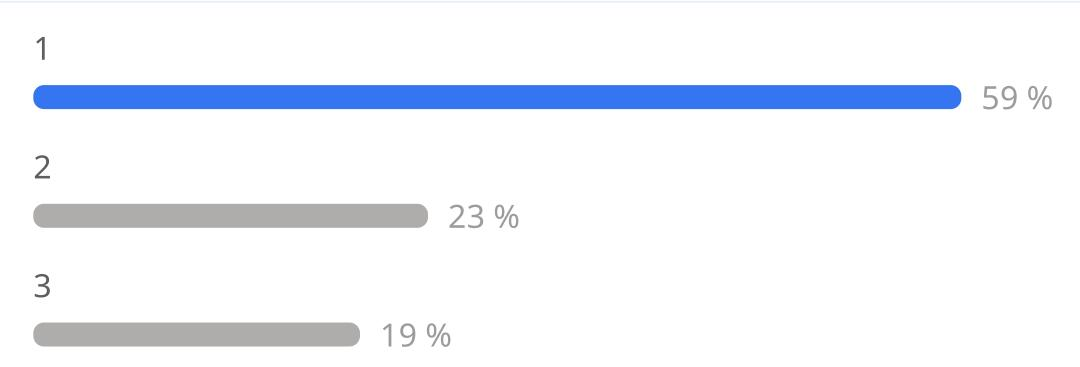




Survey (4/13)

Responses Received

What bench do you prefer?



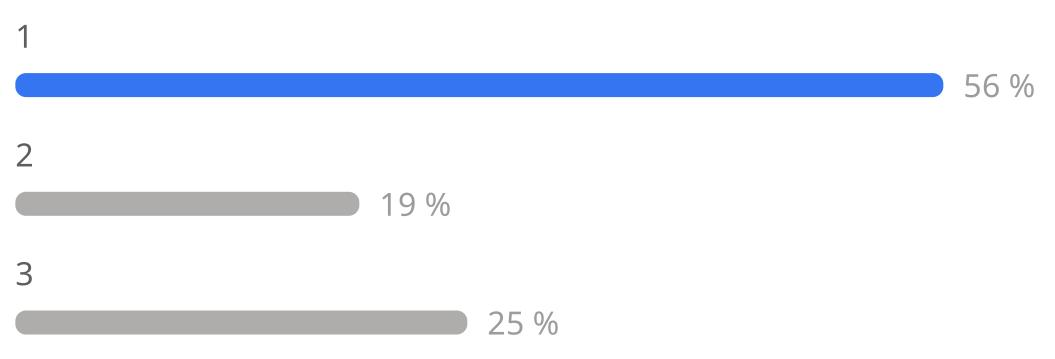




Survey (5/13)

0 7 3 Responses Received

Which individual seating do you prefer?



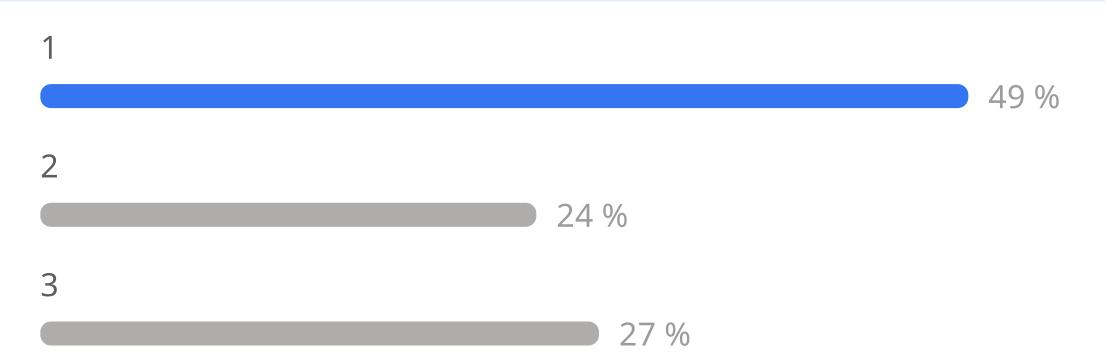




Survey (6/13)

0 7 1 Responses Received

Which linear seating do you prefer?







Survey (7/13)

0 7 3 Responses Received

Which informal seating do you prefer?

45 %

2

48 %



Survey (8/13)

0 7 1 Responses Received

What signage do you prefer?

1 63 %
2 25 %
3

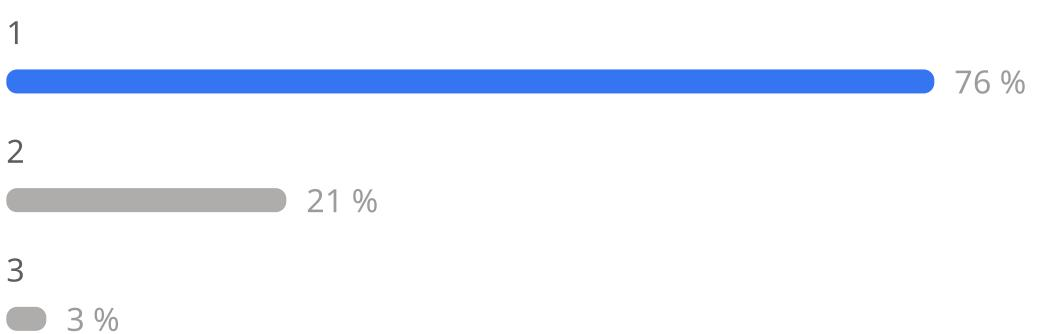




Survey (9/13)

0 7 2 Responses Received

What character do you like most for the Crocker Park Trail?








Survey (10/13)

0 6 9 Responses Received

Which trash receptacles do you prefer?

1 59 %
2 12 %
3 29 %





Survey (11/13)

What lighting do you prefer?




Α

35 %

В

4 %

 C



Survey (12/13)

0 7 3 Responses Received

Which water features will you use? Select all that apply.

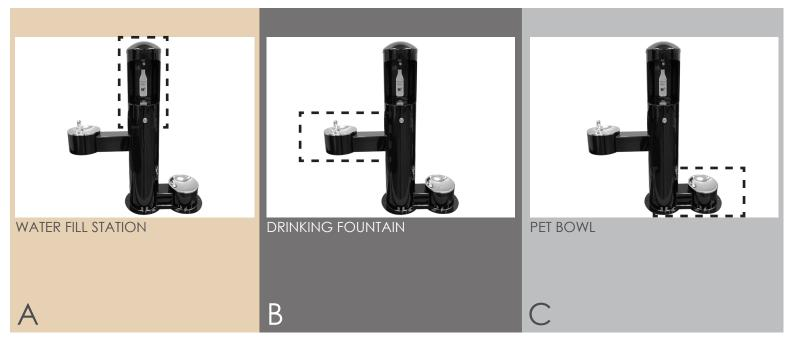
A. Water fill station

74 %

B. Drinking fountain

62 %

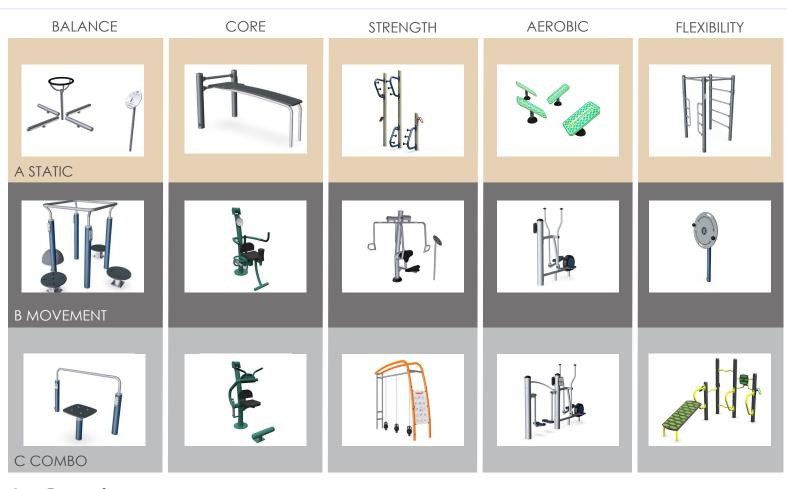
C. Pet bowl



Survey (13/13)

0 7 4 Responses Received

What outdoor fitness equipment do you prefer?



A. Static

41 %

B. Movement

8 %

C. Combo







rrmdesign.com